

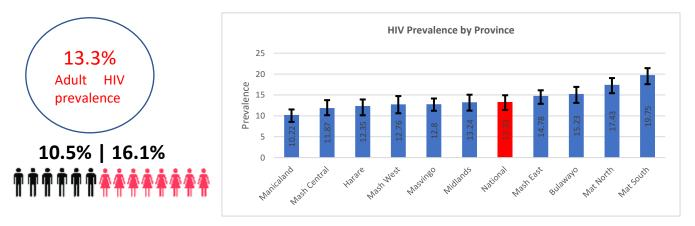






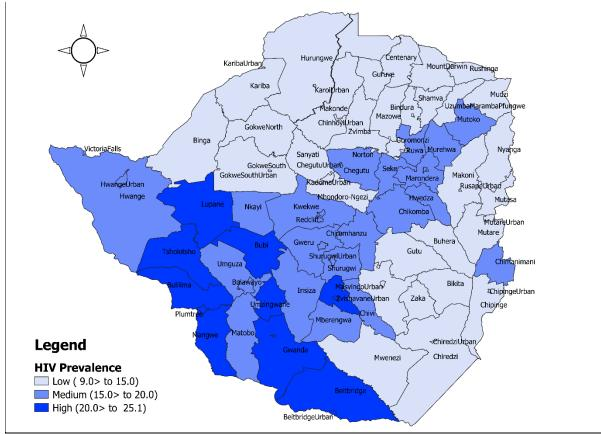
2018 HIV Estimates Fact Sheet

HIV Prevalence



- > 13 in 100 are HIV infected in Zimbabwe
- Among Females 16 in 100 are HIV infected
- > Among Males 11 in 100 are HIV infected

HIV Prevalence by District









People Living with HIV



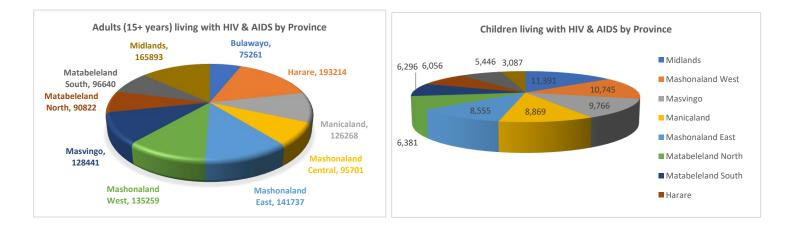
The total number of people living with HIV (PLHIV) in Zimbabwe was estimated to be 1.33 million in 2017.



1.25 million Adults were living with HIV in 2017

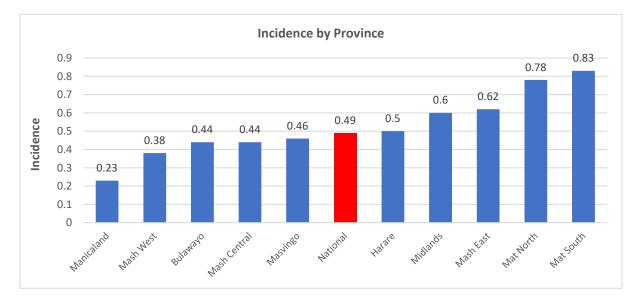


Children under 15 years of age account for 5.8% (76,600) of all people living with HIV.



New HIV Infections

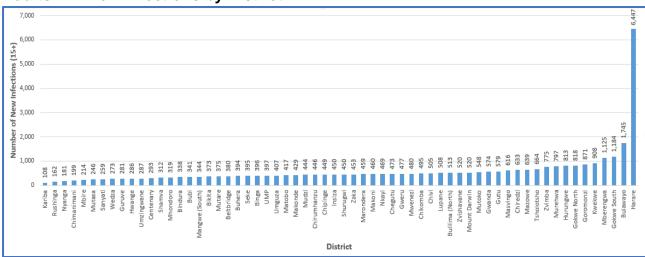
- > Adult HIV incidence is 0.49% (1 in 200 are infected per year in Zimbabwe)
- > Adult Female incidence is 0.45%
- > Adult Male incidence is 0.54%





36,700 new HIV infections that occurred among adults and 3,900 among children in 2016. Harare, Mashonaland East, and Midlands provinces contributed about 46% of the total new adult infections.

- > About 100 new infection occur in Adults per day and
 - 12 new infections occur in children per day



Adults HIV New Infections by District

 \triangleright

infections

children

23.4%

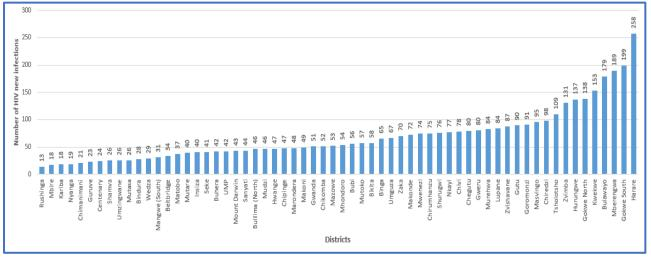
occurred in Midlands

of new HIV

among

province

Children HIV New Infections by District



AIDS Related Deaths

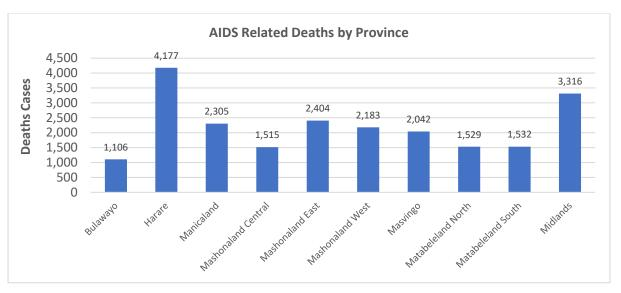
- Approximately 22100 people died of AIDS related deaths in 2017
- Approximately 70 people die of AIDS related conditions per day

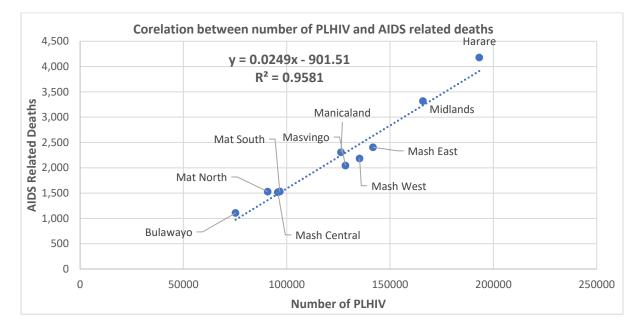




















Coverage of HIV Services by Province

Province	Adults ART Coverage (%)	Children ART Coverage (%)	PMTCT Coverage (%)
Bulawayo	90.85	100*	96.69
Harare	76.48	100*	107.52*
Manicaland	88.71	81.55	102.1*
Mashonaland Central	83.26	100*	106.46*
Mashonaland East	84.15	89.36	102.87*
Mashonaland West	98.91	79.13	100.37*
Masvingo	84.89	80.57	89.49
Matabeleland North	79.22	79.58	83.83
Matabeleland South	87.21	84.63	100.81*
Midlands	75.72	74.22	77.55

* Either under estimated denominator or numerator overstated by migration

Adult ART Coverage by District

